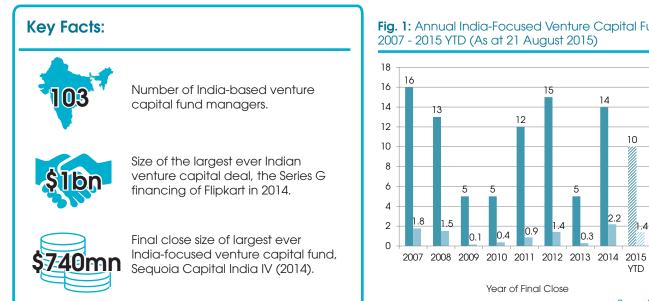


# Venture Capital in India

Indian venture capital fundraising, deals and exits all hit record levels in 2014 and Preqin's latest statistics show that 2015 is well on track to exceed the amounts seen last year. The steep upward curve in activity is an indication of the country's rapidly developing venture capital industry and thriving start-up environment.



## Fig. 1: Annual India-Focused Venture Capital Fundraising,



No. of Funds Closed

Aggregate

Capital Raised (\$bn)

#### Fig. 2: Largest India-Focused Venture Capital Funds Closed, All-Time (As at 21 August 2015)

Fund	Firm	Firm Firm Headquarters		Year of Final Close	
Sequoia Capital India IV	Sequoia Capital	US	740	2014	
Sequoia India Growth Fund II	Sequoia Capital	US	725	2008	
Samridhi Fund	SIDBI Venture Capital	India	718	2014	
Matrix India	Matrix Partners	US	450	2006	
Sequoia India Growth Fund	Sequoia Capital	US	400	2006	
Accel India IV	Accel Partners	US	305	2015	
Nexus India Capital IV	Nexus Venture Partners	India	304	2015	
Greater Pacific Capital	Greater Pacific Capital	UK	300	2007	
Sequoia Capital India III	Sequoia Capital	US	300	2007	
Helion Venture Partners IV	Helion Venture Partners	Mauritius	300	2015	
Matrix India II	Matrix Partners	US	300	2011	

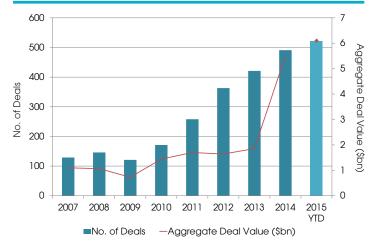
Source: Preqin Fund Manager Profiles

#### Fig. 3: 10 Largest India-Based Venture Capital GPs by Total Capital Raised in the Last 10 Years (\$mn)

Firm	Firm Headquarters	Venture Capital Funds Raised in Last 10 Years (\$mn)	No. of Venture Capital Funds Closed in Last 10 Years		
SIDBI Venture Capital	Mumbai	1,300	5		
Nexus Venture Partners	Mumbai	1,024	6		
IDG Ventures India	Bangalore	400	2		
Kalaari Capital	Bangalore	349	2		
Ventureast	Hyderabad	328	6		
Crossover Advisors	Mumbai	200	1		
WestBridge Capital Partners	Bangalore	200	1		
Inventus Capital Partners	Bangalore	158	2		
Aavishkaar Venture Management Services	Mumbai	157	4		
Morpheus Capital	Mumbai	150	1		

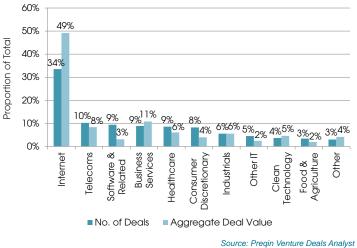
Source: Pregin Fund Manager Profiles





### **Fig. 4:** Number and Aggregate Value of Venture Capital Deals\* in India, 2007- 2015 YTD (As at 24 August 2015)

#### Fig. 5: Proportion of Number and Aggregate Value of Venture Capital Deals\* in India by Industry, 2007-2015 YTD (As at 24 August 2015)



Source: Preqin Venture Deals Analyst

 $^*\!F\!i\!gures$  exclude add-ons, grants, mergers, secondary stock purchases and venture debt

#### Fig. 6: 10 Largest Venture Capital Deals\* in India, 2007-2015 YTD (As of 24 August 2015)

Firm	Stage	Deal Date	Deal Size (\$mn)	Investors	
Flipkart	Series G/Round 7	Jul-14	1,000	Accel Partners, DST Global, GIC, Iconiq Capital, Morgan Stanley Alternative Investment Partners, Naspers, Sofina, Tiger Global Management	Internet
Flipkart	Series H/Round 8	Dec-14	700	aillie Gifford, DST Global, GIC , Greenoaks Capital Management, Iconiq Capital, Naspers, Qatar nvestment Authority, Steadview Capital Management, T Rowe Price, Tiger Global Management	
Flipkart	Unspecified Round	Jul-15	700	Steadview Capital Management, Tiger Global Management	Internet
One97 Communications	Unspecified Round	Jan-15	635	Alibaba Group, Alipay, SAIF Partners India	
Snapdeal.com	Unspecified Round	Oct-14	627	Recruit Holdings, ru-Net Ventures, Softbank	
Snapdeal.com	Unspecified Round	Aug-15	500	Alibaba Group, BlackRock Private Equity Partners, Foxconn Technology Group, Myriad Investments, Premji Invest, Softbank, Temasek Holdings	Internet
Olacabs	Series E/Round 5	Apr-15	400	ABG Capital, Accel Partners, DST Global, Falcon Edge Capital, GIC , Softbank, Steadview Capital Management, Tiger Global Management	Internet
Yes Bank Ltd	PIPE	Jan-10	222	New Vernon Capital, Norwest Venture Partners, Temasek Holdings	
Flipkart	Series F/Round 6	May-14	210	Accel Partners, DST Global, Iconiq Capital, Naspers, Tiger Global Management	Internet
Olacabs	Series D/Round 4	Oct-14	210	Matrix Partners, Softbank, Steadview Capital Management, Tiger Global Management	Internet

\*Figures exclude add-ons, grants, mergers, secondary stock purchases and venture debt

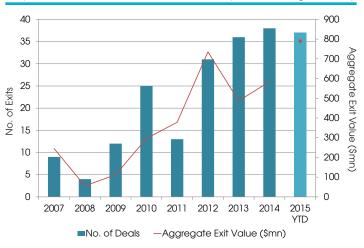
Fig 7: 10 Most Active India-Based Venture Capital Investors by Aggregate Transaction Size, 2007-2015 YTD\*\* (As at 24 August 2015)

Firm	Aggregate Transaction Size (\$mn)	Firm Headquarters		
Nexus Venture Partners	1,562	Mumbai		
SAIF Partners India	1,141	Gurgaon		
Kalaari Capital	843	Bangalore		
IDG Ventures India	464	Bangalore		
Saama Capital	314	Bangalore		
ICICI Venture Funds Management	295	Mumbai		
Inventus Capital Partners	282	Bangalore		
SIDBI Venture Capital	281	Mumbai		
Zodius Capital	250	Mumbai		
Tata Capital Private Equity	248	Mumbai		

Source: Preqin Venture Deals Analyst

\*\*Includes multi-investor deals but excludes add-ons, grants, mergers, secondary stock purchases and venture debt

#### Fig. 8: Number and Aggregate Exit Value\*\*\* of Venture Capital Deals in India, 2007 - 2015 YTD (As at 24 August 2015)



Source: Preqin Venture Deals Analyst

Source: Pregin Venture Deals Analyst

\*\*\*Figures exclude recapitalization, restructructuring & unspecified exits



Firm	Date of First Investment	Investors (Entry)	Total Known Funding (\$mn)	Exit Type	Exit Date	Acquiror (Exit)	Exit Value (\$mn)	Industry
Freecharge.in	Jun-10	Bessemer Venture Partners, BlackRock, eBay Inc., Intel Capital, Kalaari Capital, Mumbai Angels, Myriad Investments, Nexus Venture Partners, Premji Invest, Recruit Holdings, ru-Net Ventures, Saama Capital, Sequoia Capital, Silicon Valley Bank, Snapdeal.com, Sofina, Softbank Capital, Temasek Holdings, Tybourne Capital Management, Valiant Capital Partners	117	Trade Sale	Mar-15	Snapdeal. com	400	Internet
Myntra Designs Pvt. Ltd.	Oct-07	Accel Partners, Dragoneer Investment Group, Erasmic, Flipkart, Iconiq Capital, IDG Ventures India, Kalaari Capital, L Capital, Morgan Stanley Alternative Investment Partners, Naspers, Premji Invest, Sofina, Tiger Global Management, Vulcan Capital	129	Trade Sale	May-14	Flipkart	300	Internet
TutorVista	Jun-06	Baring Private Equity Asia, ICICI Venture Funds Management, Lightspeed Venture Partners, Multiples Alternate Asset Management, New Enterprise Associates, Pearson Group, Sequoia Capital, Silicon Valley Bank, Standard Chartered Private Equity	96	Trade Sale	Jan-11	Pearson Group	213	Internet
Serendipity Infolabs Pvt. Ltd.	May-12	ABG Capital, Accel Partners, Bessemer Venture Partners, Blume Ventures, DST Global, Falcon Edge Capital, GIC, Helion Venture Partners, Matrix Partners, Olacabs, Sequoia Capital, Softbank, Steadview Capital Management, Tiger Global Management	44	Trade Sale	Mar-15	Olacabs	200	Transportation
Just Dial Limited****	Oct-06	Goldman Sachs, SAIF Partners India, Sapphire Ventures, Sequoia Capital, Temasek Holdings, Tiger Global Management	118	IPO	May-13		170	Internet

\*\*\*\*Denotes a partial exit

Source: Preqin Venture Deals Analyst

### **Source** new investors for funds

- **Identify** new investment opportunities
- **Conduct** competitor and market analysis
- Find potential deal opportunities
- **Develop** new business

Register for demo access to find out how Preqin's Private Equity Online can help your business:

1 1 L

### www.preqin.com/privateequity